


## LAMINATED SHUNTS

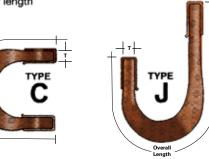


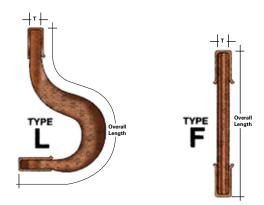
## Specify Hole Pattern at both ends

- T Indicates thickness of laminations only
- O.L. Indicates outside leaf length

Overal Lengt

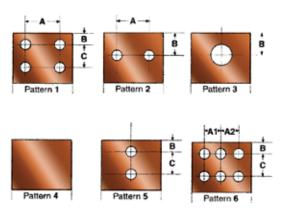
Type of shunt





## Note:

When ordering, please supply a drawing or sketch specifying shunt thickness, width, outside leaf length and exact hole diameter location.



## C, J, L, F or special Length of Longest Sheet Overall Length Width of Laminations Thickness (less clip) Pattern # 1, 2, 3, 4, 5 or 6 **Hole Size** or **Bolt Size** Hole Pattern Dimension А A2

В С